
Series 2400 MagicSense



- A = Length of cutting edges
- B = Head width
- C = Head thickness
- D = Head length

Side cutter - oval head



- This is the most widely used head shape.
- Fits for all cutting applications where easy access is given
- It is robust and offers the highest cutting capacity.
- Erem cutters and pliers with ergonomic handle. The ergonomic handle and special materials ensure a soft feel, operating comfort and safety.

Model	Cut	Α	В	С	D	Max. cutting capability in mm		
		Inch mm	Inch mm	Inch mm	Inch mm	Hard wire	Medium hardness	Copper wire
2412E	Semi-flush	0.472 12	0.433 11	0.236 6	0.748 19	Ø 0,5	Ø 1,0	Ø 1,6
2422E	Flush	0.472 12	0.433 11	0.236 6	0.748 19	-	Ø 1,0	Ø 1,6
2432E	Perfectly flush cut	0.472 12	0.433 11	0.236 6	0.748 19	-	Ø 0,8	Ø 1,6


Side cutter - tapered



- The jaws of the cutter have straight edges and taper to a point. This head shape allows access to difficult to reach areas but reduces the cutting capacity in comparison to the same size oval head cutter.
- Erem cutters and pliers with ergonomic handle. The ergonomic handle and special materials ensure a soft feel, operating comfort and safety.

Model	Cut	Α	В	С		D	Max. cutting capability in mm		
		Inch mm	Inch m	ım Inch	mm	Inch mm	Hard wire	Medium hardness	Copper wire
2477E	Flush	0.472 12	0.433 11	0.236	6	0.742 19	-	Ø 1,0	Ø 1,3

Tip cutter - angled wide head



- The angled head provides for precise cuts at different working angles.
- Erem cutters and pliers with ergonomic handle. The ergonomic handle and special materials ensure a soft feel, operating comfort and safety.

Model	Cut	Α	В		С		D		Max. cutting capabili		in mm
		Inch mr	m Inch	mm	Inch	mm	Inch	mm	Hard wire	Medium hardness	Copper wire
2403E	Flush	0.354 9	0.433	11	0.236	6	0.748	19	- wide, robus	Ø 1,0 t head, fine o	Ø 1,6 cut
2404E	Flush	0.354 9	0.433	11	0.236	6	0.787	20	- pointed rou	Ø 0,8 nded head	Ø 1,3




Tip cutter - angled narrow head



- The angled head provides for precise cuts at different working angles.
- Erem cutters and pliers with ergonomic handle. The ergonomic handle and special materials ensure a soft feel, operating comfort and safety.

Model	Cut	Α	В	В		С			Max. cutting capability in mm		
		Inch mn	Inch	mm	Inch	mm	Inch	mm	Hard wire	Medium hardness	Copper wire
2482E		0.236 6	0.433	11	0.236	6	1.02	26	-	Ø 0,6	Ø 1,2
	Flush								boards, cor	nponent con d in both 90°	
2475E	Flush	0.157 4	0.433	11	0.236	6	0.866	22			Ø 0,6 work on hyb- components

Tip cutter - straight long relieved head



- This head is suitable for horizontal and vertical cuts.
- The long tips facilitate cutting in hard-to-reach areas.
- Erem cutters and pliers with ergonomic handle. The ergonomic handle and special materials ensure a soft feel, operating comfort and safety.

Mod	del	Cut	Α		В		С		D		Max. cutting capability in mm		
			Inch	mm	Inch	mm	Inch	mm	Inch	mm	Hard wire	Medium hardness	Copper wire
247	0E	Flush	0.157	4	0.433	11	0.236	6	1.142	29	-	Ø 0,4	Ø 0,6